Montana Library Federations

An analysis of the State FY2016 Annual Reports



Federation Spending by Categories

Click Here to Unlock Map



Montana Library Federations

Data behind map

Federation	Technology	Postage for Resource Sharing	Continuing Education	Admininstration	Meetings H	leritage Quest I	Misc
Broad Valleys	\$6,045.02	2 \$0.00	\$9,005.30	\$800.00	\$4,572.93	\$1,096.00	\$0.00
,	. ,	·	. ,	·			·
Golden Plains	\$4,680.64	\$1,100.00	\$5,364.94	\$1,213.76	\$0.00	\$573.00	\$698.74
Pathfinder	\$8,980.38	3 \$34.20	\$8,149.90	\$1,212.77	\$400.00	\$0.00	\$0.00
Sagebrush	\$3,473.77	7 \$0.00	\$1,682.93	\$1,255.33	\$489.06	\$350.02	\$0.00
South Central	\$9,048.73	3 \$275.23	\$5,058.72	2 \$3,412.37	\$448.14	\$789.58	\$4,017.60
Tamarack Montana Library Fec	\$5,308.72	2 \$0.00	\$6,870.90	\$0.00	\$3,904.35	\$0.00	\$1,848.00 2 of 19

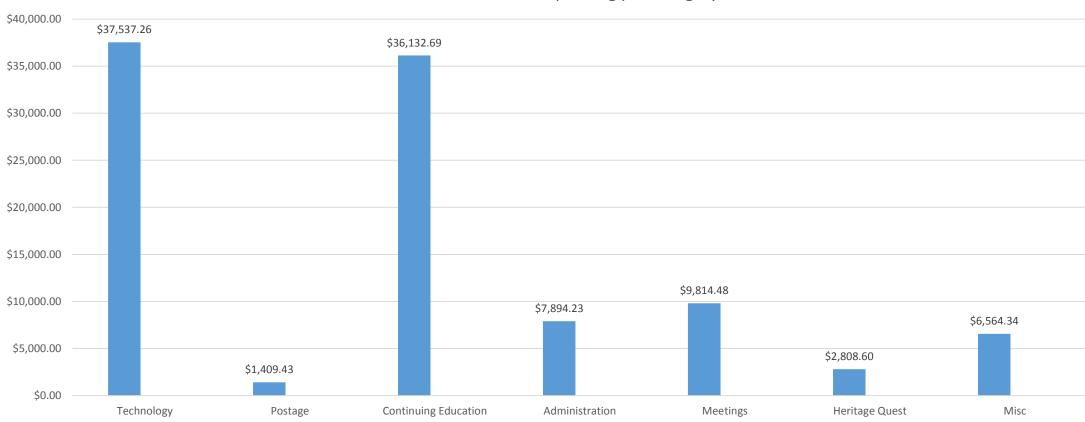
What's in the categories?

- Technology includes hardware, software (non MSL), Internet costs, or tech support. It does NOT include the MSC or other statewide projects.
- Postage includes postage costs for ILL.
- Continuing education includes librarian/board member costs for attending MLA, federation meetings, or other library events.
- Administration includes coordinator stipends; supplies; communication
- Meetings includes hotel costs, food, etc. for federation meetings. Primarily for the 2 federations that only meet once a year face to face and provide an intensive learning experience
- Heritage Quest includes costs for genealogy database
- Miscellaneous includes outreach programs, summer reading, book club kits

Montana Library Federations 3 of 19

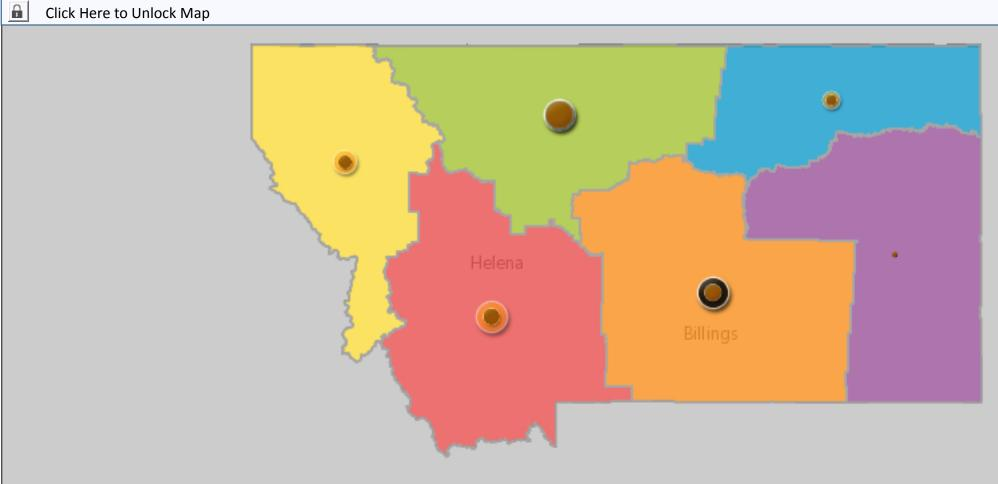
Statewide spending for each category

Statewide Federation Spending per Category



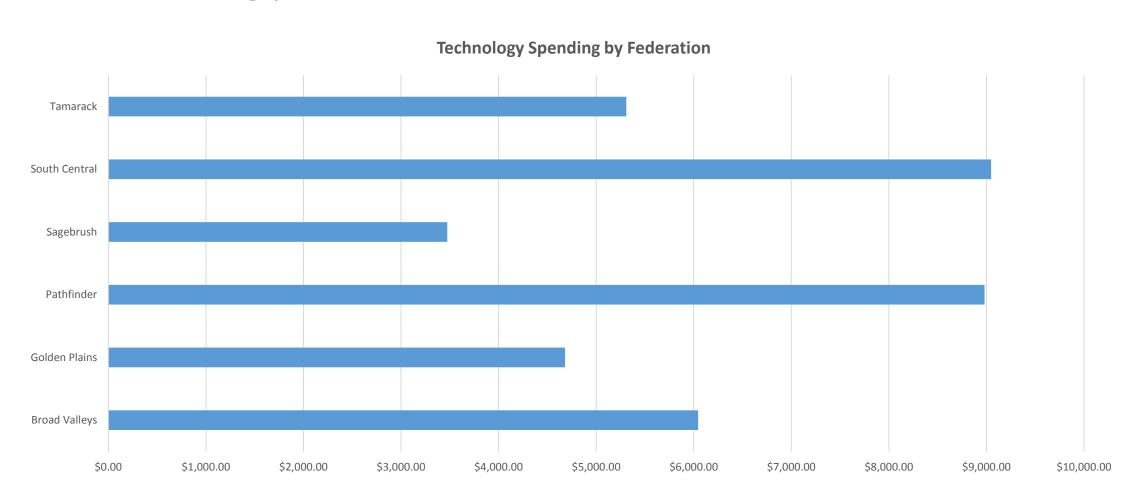
Montana Library Federations 4 of 19

Comparison of federation spending on technology versus continuing education



Montana Library Federations 5 of 19

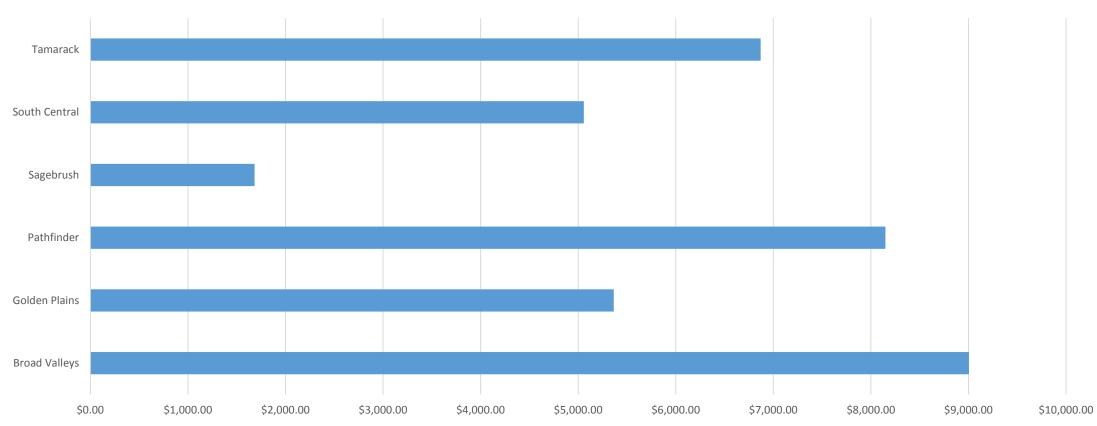
How much does each federation spend on technology?



Montana Library Federations 6 of 19

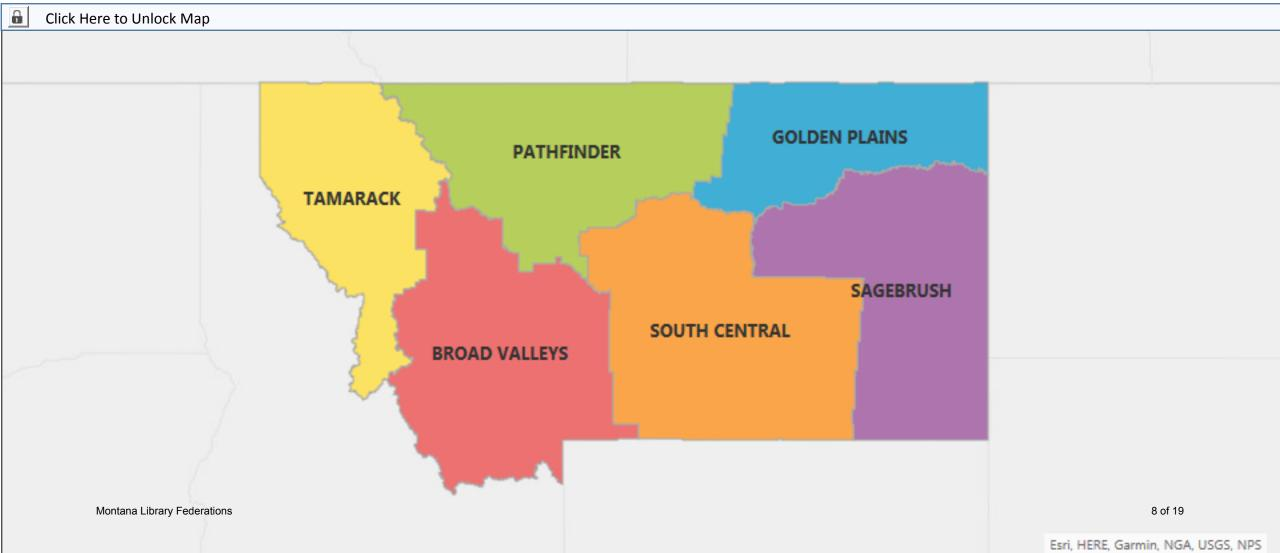
How much does each federation spend on continuing education?





Montana Library Federations 7 of 19

Federation Spending for MSL Projects/Services



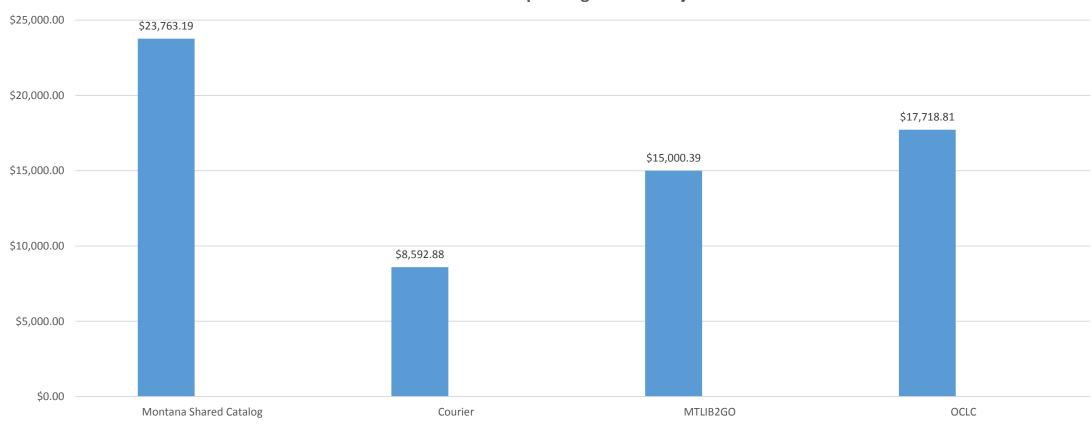
Data behind map

Federation	Montana Shared Catalog	Courier	MTLIB2GO	OCLC
Broad Valleys	\$5,905	5.14 \$1,309.0	00 \$2,928.55	\$4,551.00
Golden Plains	\$0	0.00 \$0.0	90 \$2,905.36	\$894.00
Pathfinder	\$1,008	3.95 \$0.0	90 \$367.70	\$7,115.66
Sagebrush	\$5,832	2.10 \$351.3	\$306.00	\$2,337.00
South Central	\$3,258	3.25 \$0.0	00 \$3,290.19	\$1,799.15
Tamarack	\$7,758	3.75 \$6,932.5	50 \$5,202.59	\$1,022.00

Montana Library Federations 9 of 19

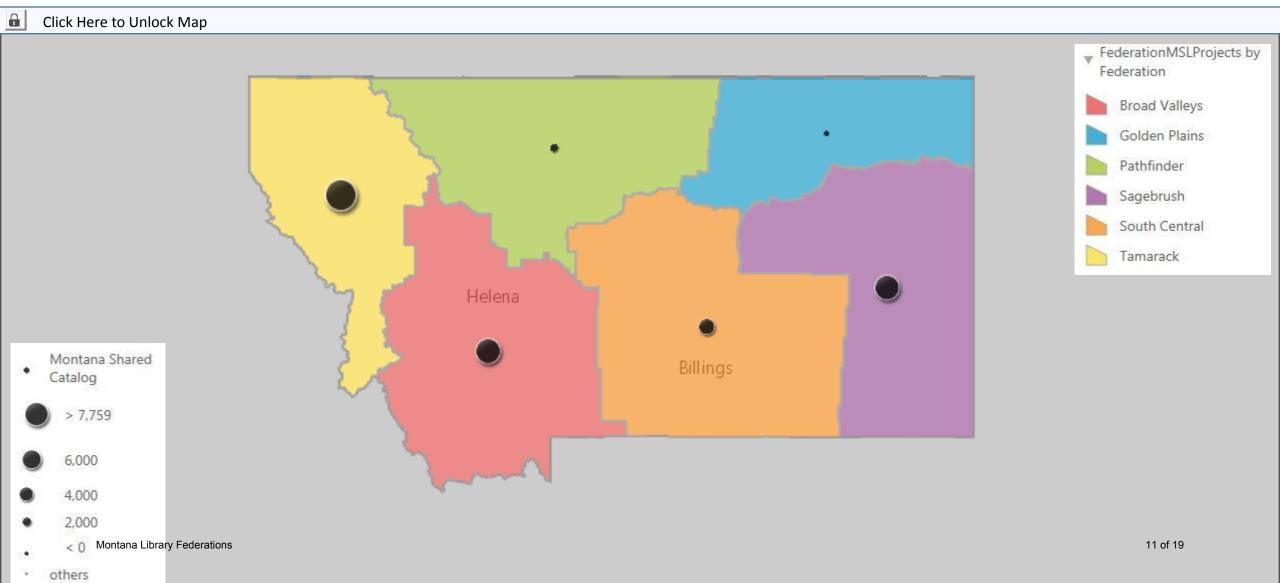
Statewide Spending for MSL Projects/Services

Total Federation Spending on MSL Projects

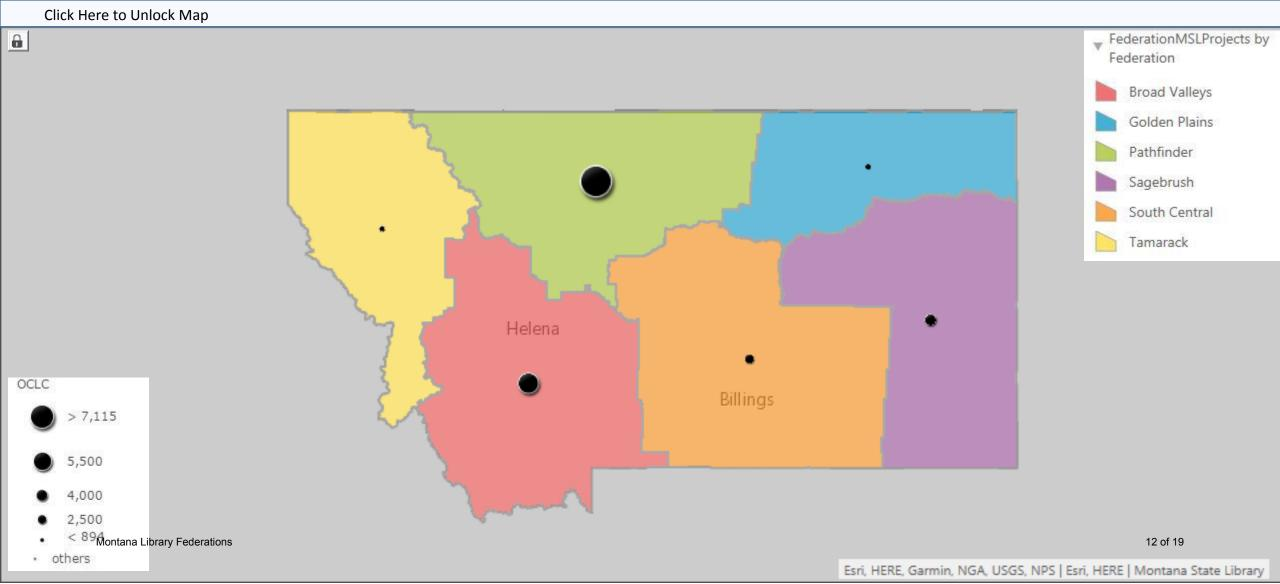


Montana Library Federations 10 of 19

Federation spending on Montana Shared Catalog



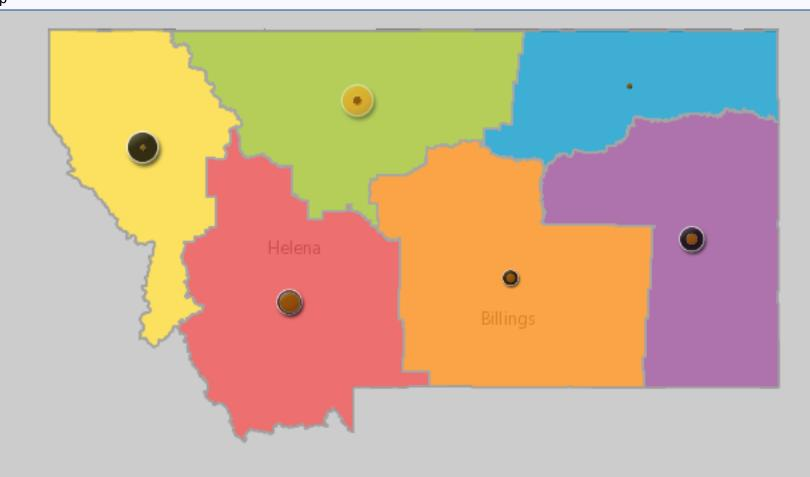
Federation spending on OCLC



Comparison of OCLC versus Montana Shared Catalog

A

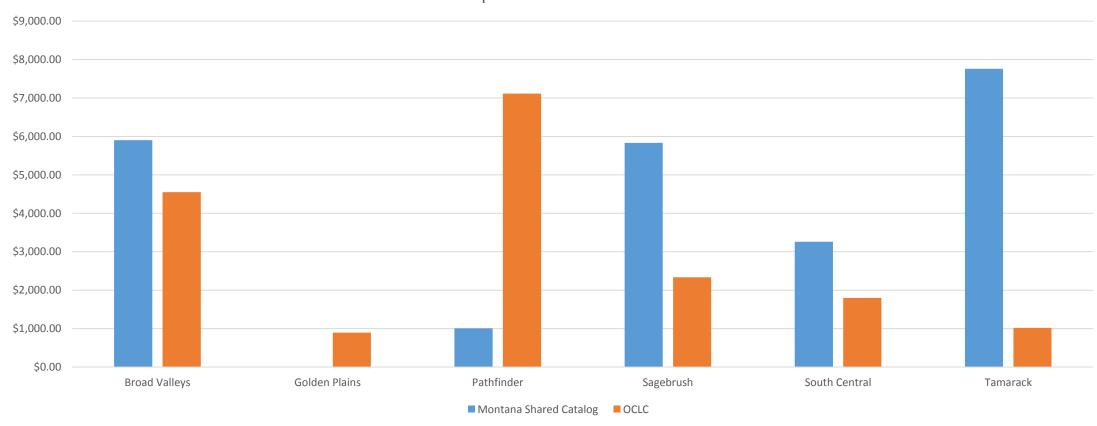
Click Here to Unlock Map



Montana Library Federations 13 of 19

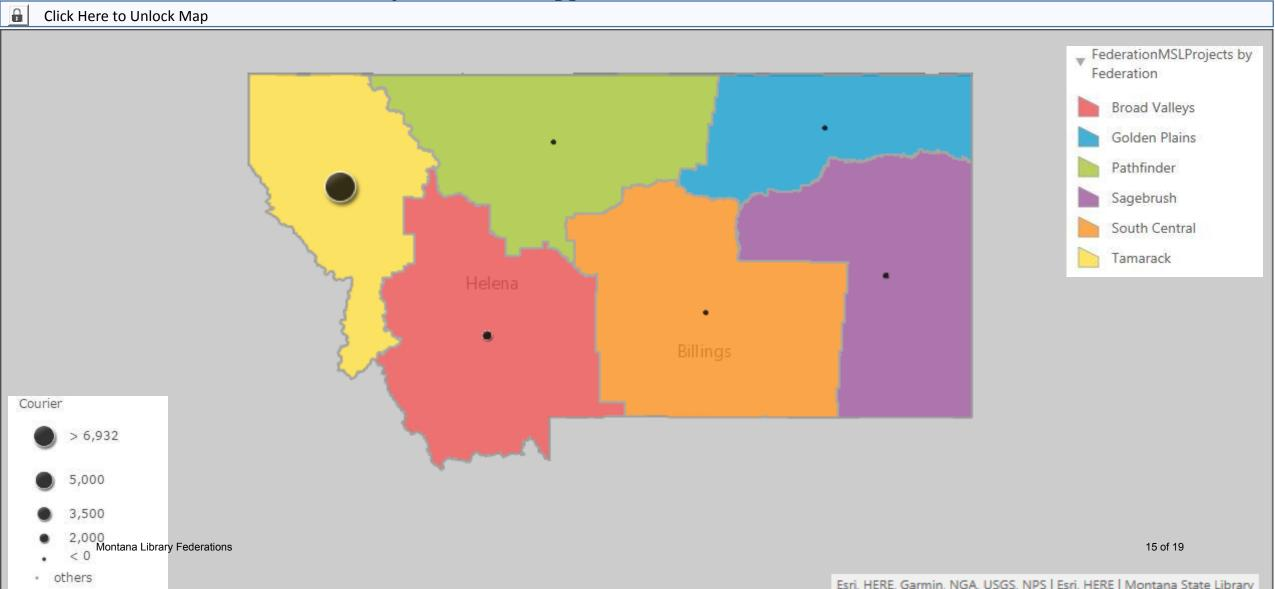
Chart comparing OCLC vs. MSC

Comparison of MSC vs. OCLC



Montana Library Federations 14 of 19

Federation spending on courier



Comparison of courier versus Montana Shared Catalog

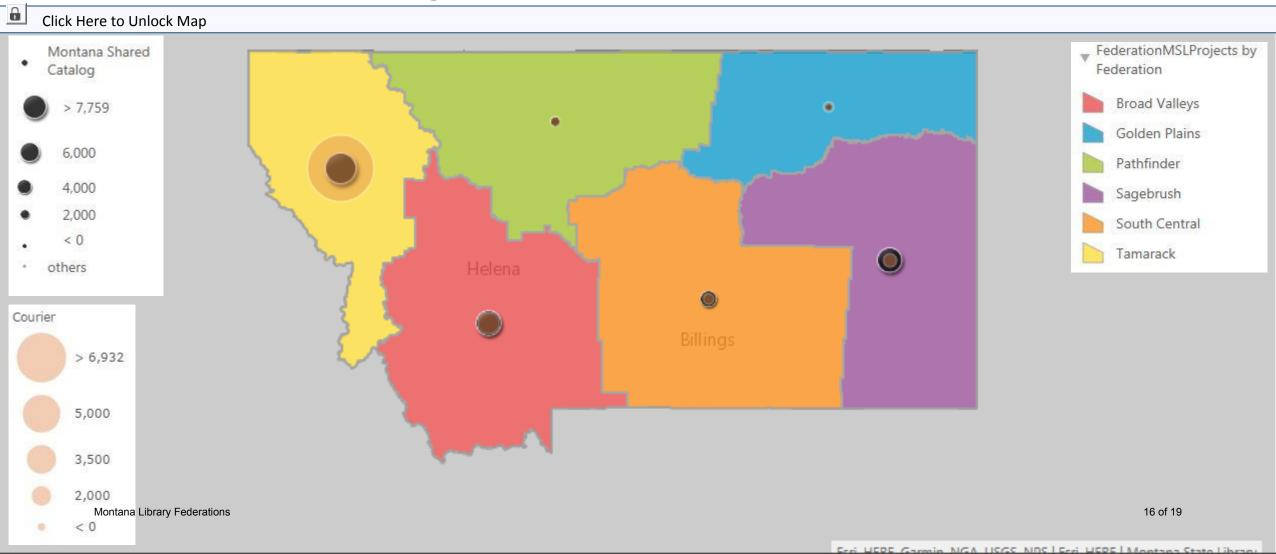
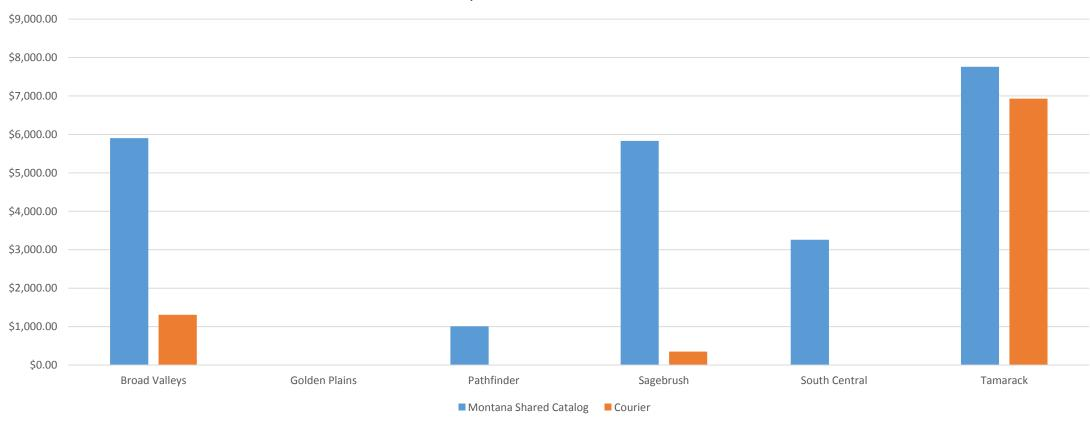


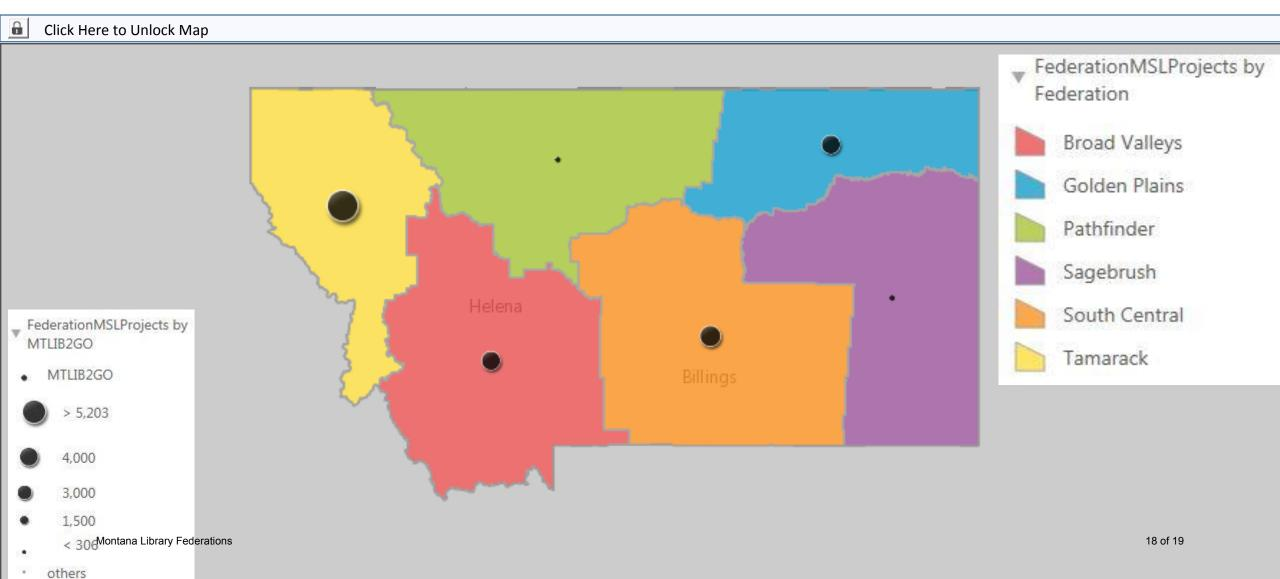
Chart comparing MSC vs. courier

Comparison of MSC vs. Courier



Montana Library Federations 17 of 19

Federation spending on MTLIB2GO



Questions?

Montana Library Federations 19 of 19